

# MATERIALS AND ACCESSORIES FOR ELEVATOR CAR INTERIORS

This catalog presents our full selection of elevator car interior materials and accessories.

All the options included in our offering are designed to be both visually appealing and functional. This catalog also includes accessories for ensuring compliance with elevator accessibility and vandal-resistance codes.

The materials and accessories presented in this catalog are available for KONE NanoSpace™ DX and KONE MonoSpace® Upgrade DX.

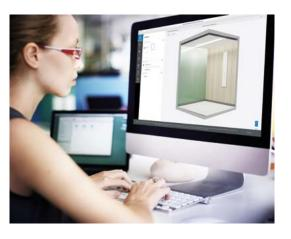
Wall finishes3Floors4Skirting4Door and car front wall materials5Ceilings6Standard mirrors7Accessories7Handrails7Seats7Tenant directories and media screens7

Whatever type of building you're developing, we have a solution to fit your design, budget, and building-use requirements.



## **BUILD SMARTER**

Take advantage of our new planning tools to help you save time, make the right decisions, and plan your elevator car interior down to the very last detail.



## KONE CAR DESIGNER

Check out our themed design directions or create your own unique car interior by combining materials, lighting, and accessories, then bring your vision to life with 3D modeling.

#### KONE CAR DESIGNER MOBILE APP

Bring your elevator car designs to life with immersive virtual, mixed, and augmented reality experiences to use in client showcases.

#### TRY OUR PLANNING TOOLS

www.kone.com



# ATTRACTIVE, DURABLE WALL FINISHES

Our innovative new smart-surface laminates make it easier than ever to keep your elevator clean and looking its best, with a built-in antimicrobial surface and superb resistance to stains, abrasion, and scratches. Any small scratches on the surface can be "healed".

Our specialized anti-stain, anti-fingerprint coating helps keep colored stainless steel surfaces looking as good as new by preventing staining and making fingerprints less visible.

## STANDARD LAMINATE



#### **WOOD AND STONE**





L238 Warm Oak



Blackened Oak Cool Gray



L240



L241 Warm Brown

STEEL



L243 Ultimate Grav



Trusted Blue

SMART-SURFACE LAMINATE



Granite Gray

## **BRUSHED STAINLESS STEEL**



Asturias Satin



Carbon black Copper Gold (Anti-fingerprint) (Anti-fingerprint)

#### **ETCHED** STAINLESS STEEL



ES10 Circulus



Satin Steel (Anti-fingerprint)

## **TEXTURED** STAINLESS STEEL



Flemish Linen



## ZINC-COATED STEEL





Local paint or decorative panels

- \* Not available for KONE MonoSpace® Upgrade DX.
- \*\* Not available for KONE NanoSpace™ DX.
- E Extended lead time
- Nordic Swan Ecolabel †
- ↓ LEED/BREEAM †† and Nordic Swan Ecolabel †
- Material can be used in Nordic Swan Ecolabelled buildings.
- †† Material meets LEED/BREEAM low-emitting materials requirements. Accessories are not in scope of the requirements.

#### WALL PROFILES



black \*




aluminum



4 horizontal panels per wall





## **FLOORS**

There are several flooring options to choose from, including composite stone for long-lasting durability even under heavy use.

## RUBBER











RC30 Carbon Black

RC31 Quartz Gray

RC32 Beige Gray

RC33 Granite Gray

Accent Green

COMPOSITE STONE / CERAMIC









ECO-FLOOR

White Marble

SF41 Beige Chalk

SF42 Gray Granite

Natural Oak

## **SKIRTING**







CB - Carbon Black (Anti-fingerprint) \*\*







CB - Carbon Black \*\*\* (Anti-fingerprint)

- Note:

  \* Only for KONE MonoSpace® 700 DX

  \*\* Only for KONE MonoSpace® 500 DX with standard car size

  \*\*\* Only for KONE NanoSpace™ DX

#### E Extended lead time

Nordic Swan Ecolabel †
LEED/BREEAM ††

- LEED/BREEAM †† and Nordic Swan Ecolabel †
- † Material can be used in Nordic Swan Ecolabelled buildings.
- †† Material meets LEED/BREEAM low-emitting materials requirements. Accessories are not in scope of the requirements.

## DOOR AND CAR FRONT WALL MATERIALS

Create a seamless look and feel by matching the elevator door finish with the car interior and landing entrances.

#### **BRUSHED STAINLESS STEEL**










CB \* SS7 \* Satin Steel Carbon Black (Anti-fingerprint) (Anti-fingerprint)

**TEXTURED STEEL** 





Flemish Linen Scottish Quad

Gold

**ETCHED** STAINLESS STEEL



ES10 \* Circulus

**PAINTED STEEL** 



Custom RAL color \*\*

ZINC-COATED STEEL



Local paint or decorative panels

MIRROR POLISHED STAINLESS STEEL



Murano Mirror

GLASS



TW1 Glass

△



Frame Narrow frame

- Not available for KONE NanoSpace™ DX
- \*\* Available in door but not front wall
- E Extended lead time
- Nordic Swan Ecolabel †
- LEED/BREEAM ††
- LEED/BREEAM †† and Nordic Swan Ecolabel †
- † Material can be used in Nordic Swan Ecolabelled buildings.
- †† Material meets LEED/BREEAM low-emitting materials
  - Accessories are not in scope of the requirements.



## **CEILINGS**

Our extensive range of ceilings is complemented by attractive lighting suitable for different environments.

#### STANDARD CEILINGS



CL80 / CL80V \*

Finish: Cottongrass White (P63) Asturias Satin (F) Lighting: LED spots



CL81 Finish:

CL96 / CL96V \*

Lighting: LED PCB

Finish:

Lighting: LED spots (black)



Asturias Satin (F) Carbon Black(CB)



Cottongrass

Painted Steel

**FINISHES** 

Asturias Satin Brushed Stainless Steel

P63

White



White laminate

L209 Snowberry

Carbon Black Brushed Stainless Steel (Anti-fingerprint)



Murano Mirror Polished Stainless Steel



Cottongrass White (P63) Asturias Satin (F) Murano Mirror (H)

Lighting: Directed LED Spots Colored spot reflector in white, yellow, or blue



RL16

Snowberry White (L209) Lighting: LED spots



Cottongrass White (P63)

Asturias Satin (F)

RL20 Snowberry white (L209) Finish: Lighting: LED Light



CL109 \*

Cottongrass White (P63) Asturias Satin (F) Lighting: LED PCB

Note: \* Not available for KONE NanoSpace $^{\text{TM}}$  DX

E Extended lead time Nordic Swan Ecolabel †

LEED/BREEAM ††

LEED/BREEAM †† and Nordic Swan Ecolabel †

† Material can be used in Nordic Swan Ecolabelled buildings.

†† Material meets LEED/BREEAM low-emitting materials requirements. Accessories are not in scope of the requirements.

## STANDARD MIRRORS

Mirrors are a great way to add a feeling of space and reflect key design elements inside the car.





Partial width. mid height



Partial width. partial height



MR1 \* Full width, partial height

- Not available for KONE NanoSpace™ DX
- E Extended lead time
- Nordic Swan Ecolabel †
- LEED/BREEAM ++
- ∠ LEED/BREEAM †† and Nordic Swan Ecolabel †
- Material can be used in Nordic Swan Ecolabelled buildings.
- †† Material meets LEED/BREEAM low-emitting materials requirements. Accessories are not in scope of the requirements.

## **ACCESSORIES**

Add the finishing touches with our wide range of accessories, including handrails with an anti-microbial coating that improve elevator hygiene by helping to prevent the spread of germs.

#### **HANDRAILS**







**SEATS** 

L234 \*


required

Granite Grav

(triangle single)

(triangle single) C-process





#### **FINISHES**



Asturias Satin Brushed Stainless Steel



Brushed stainless steel base Tempered glass door Brushed or polished aluminum **Brushed Stainless** (Anti-fingerprint,

# TENANT DIRECTORIES AND MEDIA SCREENS

#### TENANT DIRECTORIES



Materials:

The tenant directory is completely customizable and can be easily updated according to your needs.

Directories can be installed either vertically or horizontally.

#### Sizes:

KONE NanoSpace DX MonoSpace Upgrade DX







TD3

#### KONE MEDIASCREENS



MediaScreens take the pain out of communicating with tenants and other users of buildings. The screens are installed on the elevator wall and come with the online KONE Information 300 service, a powerful and easyto-use solution for sharing and scheduling content. Please ask your KONE representative for further details.

15" LCD display Surface mounted



KONE provides innovative and eco-efficient solutions for elevators, escalators, automatic building doors and the systems that integrate them with today's intelligent buildings.

We support our customers every step of the way; from design, manufacturing and installation to maintenance and modernization. KONE is a global leader in helping our customers manage the smooth flow of people and goods throughout their buildings.

Our commitment to customers is present in all KONE solutions. This makes us a reliable partner throughout the life cycle of the building. We challenge the conventional wisdom of the industry. We are fast, flexible, and we have a well-deserved reputation as a technology leader, with such innovations as KONE MonoSpace® DX, KONE NanoSpace™ and KONE UltraRope®.

KONE employs close to 57,000 dedicated experts to serve you globally and locally.

#### KONE CORPORATION

## Corporate offices

Keilasatama 3 P.O. Box 7 FI-02151 Espoo Finland Tel. +358 (0)204 751

www.kone.com

This publication is for general informational purposes only and we reserve the right at any time to alter the product design and specifications. No statement this publication contains shall be construed as a warranty or condition, express or implied, as to any product, its fitness for any particular purpose, merchantability, quality or representation of the terms of any purchase agreement. Minor differences between printed and actual colors may exist. KONE MonoSpace® DX, KONE EcoDisc®, KONE Care® and People Flow® are registered trademarks of KONE Corporation. Copyright © 2020 KONE Corporation.