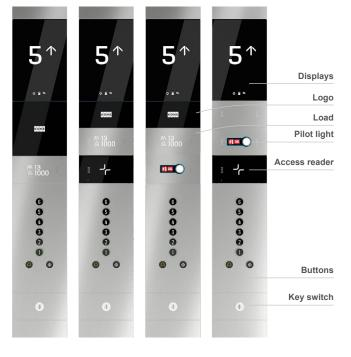
# KONE SIGNALIZAT Our versatile, modern signalization range has everything you need to ensure clear guidance and make elevators as easy as possible for people to use. It includes flush and surface-mounted devices with a huge variety of options to cater for every possible design vision and practical requirement including vandal-resistant features and options / to ensure elevators are accessible for the visually 5 impaired.

# KSS 700 – BUILT FOR TODAY, READY FOR TOMORROW



The flush-mounted KSS 700 signalization family for residential and commercial buildings is a revolution in elevator design. Its modular structure means you can swap out different elements – such as the faceplate, display, and even buttons – to add new functions and create a unique look and feel.

#### CAR OPERATING PANEL (COP) - MODULAR SYSTEM



Vegas Gold

#### LANDING DEVICES



















KSF 730

#### LANDING DEVICE FINISHES



**DISPLAYS** 

dot matrix

(KSC 733)

Scrolling

graphic LCD

(KSC 737)

MP1 (H)



ST4 (F) Silver Brushed Stainless Steel

Silver Polished Stainless Steel

MP2 (SS2) Golden Polished Stainless Steel





Carbon Black **Brushed Stainless** (Anti-fingerprint)

Copper Gold Brushed Stainless (Anti-fingerprint)

E Extended lead time

**COP FACEPLATE FINISHES** 



Asturias Satin Brushed Stainless



Murano Mirror Polished Stainless Polished Steel



Carbon Black **Brushed Stainless** (Anti-fingerprint)

CG Copper Gold Brushed Stainless (Anti-fingerprint)

KSC 733 Full height KSC 737 Full height

**10**<sup>+</sup>

45 %

KONE

6

6

4 3

2

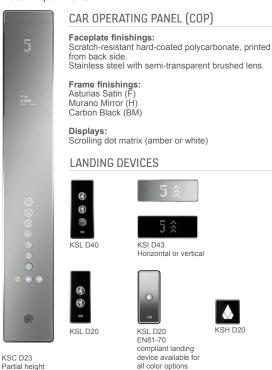
0

Φ **(4)** 

### KSS D – DESIGN FREEDOM AT ITS BEST

The KSS D signalization family for residential and commercial buildings is ideal when you want to give your elevators an eye-catching visual edge. It features a vast array of options for faceplate colors and finishes, including modern stainless steel and printed hard-coated polycarbonate, as well as landing devices to match.

The KSS D family also includes special graphics package options that support learning and improve accessibility, such as button color-coding to help children remember floor numbers and large numbers to aid people with visual impairments.



# KSS 280 - MODERN DURABILITY

The KSS 280 signalization family is designed

to provide simple, reliable guidance in low and

Available with a partial or fullheight COP, it features a sleek, hardwearing stainless steel faceplate and clear segmented LCD displays for the COP and landing devices.

medium-rise residential buildings.

#### CAR OPERATING PANEL (COP)

Faceplate finishings: Asturias Satin Brushed Stainless Steel (F)

Displays: Segmented LCD LED Display (KSH280)

#### LANDING DEVICES




red<mark>dot</mark> design award winner 2012



# KSS 140 - READY FOR ANYTHING

The KSS 140 vandal-resistant signalization family is designed for low and mid-rise buildings where the elevator equipment needs to be able to cope with tough challenges.

Everything from the faceplate to the buttons, displays, and even the screws, is designed to be vandal resistant. KSS 140 signalization complies with the EN81-71 (Cat 1) standard for vandal-resistant elevators.



# KSS180 - ELEVATED ESSENTIALS

The KSS 180 signalization family is designed to provide simple, reliable user interface for the smaller residential buildings.

Equipped with a partial-height COP and matching landing devices, KSS180 comes with painted or stainless steel faceplate and segmented LCD displays.

# CAR OPERATING PANEL (COP)

Faceplate finishings: Asturias Satin Brushed Stainless Steel (F)

Displays: Segmented LCD

## KSS H - ACCESSIBLE EXCELLENCE

The horizontal COP, according to EN81-70 Annex B, improves elevator accessibility for wheelchair users and those with visual impairments. Installed alongside standard signalization inside the elevator car and accompanied by a handrail, the COP features extra-large buttons with tactile and braille markings, and is finished in durable stainless steel

KSC D53 Full height, Surface mounted

KSC D63 Full height. Flush mounted

0



# LANDING DEVICES



KSL 710

#### LANDING DEVICES

KSC 143FH, Full height

